THE NEW 1-11LLIX



ZAMBIA **DRIVES** TOYOTA

HILUX IS BUILT 4 BUSINESS

With the new Hilux we are introducing 4 new changes that will enhance your business and make your job even easier. More efficiency without compromise.



HILUX LINE UP

Single Cab 4x2 or 4x4



Payload 885 - 975 kg Gross vehicle weight 2870 kg Engine 2.4 and 2.8 GD-6 D-4D Drive 4x2 or 4x4 Transmission 6 M/T

Extra Cab 4x4



Payload 810 - 845 kg Gross vehicle weight 2860 kg Engine 2.8 GD-6 D-4D Drive 4x4 Transmission 6 M/T

Double Cab 4x2 or 4x4



Payload 800 - 930 kg Gross vehicle weight 2810 - 2910 kg Engine 2.4 and 2.8 GD-6 D-4D Drive 4x2 or 4x4 Transmission 6 M/T or 6 A/T

1. NEW POWERFUL AND ECONOMICAL ENGINES

Global Diesel

Newly introduced GD engines offer more torque and more

power while contributing to excellent fuel economy and quietness that suits SUV type vehicles.



NEW ENGINE (GD)

| ENGINE SPECIFICATIONS | 1GD-6AT | 1GD-6MT | 2GD-6MT | | | | |
|--------------------------------|-------------|----------|----------|--|--|--|--|
| Displacement (litres) | 2.8 | 2.8 | 2.4 | | | | |
| Transmission | 6-automatic | 6-manual | 6-manual | | | | |
| Maximum power output (kW) | 130 | 130 | 110 | | | | |
| Maximum power output (HP) | 177 | 177 | 150 | | | | |
| Maximum torque (Nm) | 450 | 420 | 400 | | | | |
| Combined fuel cons. (I/100 km) | 8.5 | 7.6 | 7.3 | | | | |

| IMPROVEMENTS | 1GD vs. 1KD | 1GD vs. 1KD | 2GD vs. 2KD | 2GD vs 1KD |
|-----------------------|-------------|-------------|-------------|------------|
| Displacement (liters) | 2.8 vs 3.0 | 2.8 vs 3.0 | 2.4 vs 2.5 | 2.4 vs 3.0 |
| Transmission | automatic | manual | manual | manual |
| More POWER | +8% | +8% | +47% | -8% |
| More TORQUE | +25% | +22% | +54% | +17% |
| Better fuel ECONOMY | +9% | +9% | +10% | +14% |

^{*1}KD and 2KD represents previous generation of Hilux engines.



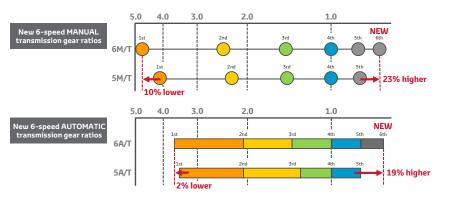
2. NEW TRANSMISSIONS

Driving Redefined

New 6-speed manual and 6-speed automatic transmissions are bringing new gear ratios helping you have more power, more torque with lower fuel consumption, making your job easier and saving money.



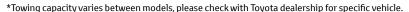




3. MORE TOWING CAPACITY

Tow up to 3.5 tonnes!

Meet the torque master! While engines torque has been increased, the cooling performance of both engine and transmission have also been improved for effortless towing. So if you wonder where the Hilux gets its strength from, it's simple: this remarkable pick-up is designed first and foremost as a workhorse with a towing capacity of 3.5* tonnes (vs. previous 2.0t). Whether you want to tow grain, another vehicle or a caravan, the new Hilux tackles it with ease.





4. VERSATILE AND CONVENIENT DECK

J-Deck with outside hooks

Now optional on Double Cab, the convenient deck with outside hooks is the answer to a whole







Spray-on bed liner

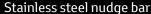
The light weight and highly durable optional spray-on bed liner helps protect the bed from scratches and corrosion, contributing to a longer vehicle life.



TOUCH OF INDIVIDUALITY AND PRACTICALITY

Various accessories are available. Please consult your Toyota dealership for details.







Cattle rails



Stainless steel styling bar



Stainles steel rear step